

Safety for you and your engine Oil mist detector for VISATRON® VN301^{plus} 2 and 4-stroke engines



Make your life easier and safer than ever That's why we created VISATRON® VN301^{plus}



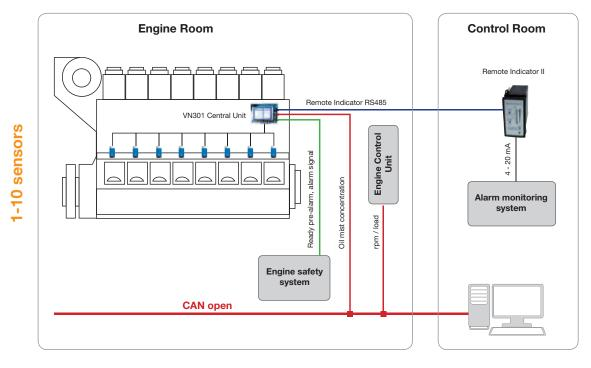
Function overview

The day-to-day mission of Schaller is to detect potentially harmful operating conditions in which hazardous oil mist is released as a result of bearing damage. In extreme cases, these oil mists which consist of tiny oil particles have a tendency to cause an explosion in the crankcase of the engine – Schaller oil mist detection systems represent the last reliable safeguard against such accident.

In order to respond to today's market demands, we at Schaller have put considerable thought into how we could make our product even safer and simpler.

For Schaller, "safety first" is not just an empty phrase or marketing slogan, it has been part and parcel of our corporate culture and practised every day for more than 60 years. Our VN301plus is based on 50 years of experience in oil mist detection.

The VN301^{plus} system consists of a central unit to which up to 20 sensors (Master-Slave version) can be connected. Each sensor monitors one crankcase compartment independently and is an standalone unit. When a sensor is replaced, the surrounding



sensors ensure that the crankcase is monitored.

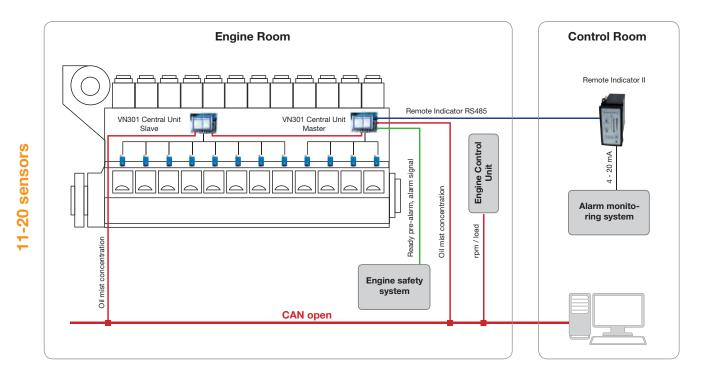
Flexibility and outstanding safety

Our hybrid cable solution offers flexible installation options and, as always, offers the benefits of our technology which is based on the Venturi principle. And what's more, there are no wear parts or time-consuming repairs.

We use fresh air to keep our sensors completely clear of dirt. This reduces maintenance overheads significantly and rules out false alarms.

The no-frills display of our central unit means you quickly gain an overview of the system status. Our products are geared towards Industry 4.0 due to our CAN and Modbus interface options.

All of our know-how and many decades of experience has gone into making this product which means we can confidently say, ONE engine, ONE VN301^{plus}, FOR LIFE...



The sensor

The sensor consists of 3 parts

- Engine wall screw fitting
- Sensor
- Hybrid cable

Flexibility, simplicity and reliability this is how we control your operating costs more effectively.

The engine wall screw fitting allows the sensor to be mounted on the engine and also the intake and return flow of the crankcase atmosphere.



The engine wall screw fitting with its flexible intake funnel is mounted from the outside. Its form prevents splash oil from being drawn in and a false alarm being triggered. We can offer you a suitable engine wall screw fitting to match the engine wall thickness.



Thanks to the rugged compact design of our sensor, it can easily be mounted on every engine. Our VN301^{plus} can be attached to diesel/gas and dual-fuel engines. **Universal solution.**

Schaller has developed a sensor based on the Venturi principle that reduces spare parts and maintenance. It has been redesigned in order also to achieve a significant reduction in air consumption. **Keeping your operating costs under control.**

The sensor is connected to the central unit using our hybrid cable. The cable supplies compressed air and power to the sensor and facilitates exchange of data with the central unit. This means that our products can now communicate with Modbus or CAN Bus. Our hybrid line allows fast installation, adapts to every engine configuration and, due to its structure, protects the cable from damage due to external factors.

By using compressed air we provide active protection against soiling. Fresh air continuously flows round the measurement optics which means that oil cannot be deposited and trigger a false alarm. You will be notified by the central unit when the optics need to be cleaned to ensure monitoring continues smoothly.

Our latching system for the hybrid cable at the sensor also makes installation



easier. No special tool is required, transfer of data to the central unit is guaranteed.



More than 55,000 engines with outstanding protection

Central unit

The central unit of the VN301^{plus} system has the following functions:

- Distributing power supply to the sensors
- Providing the operator with the necessary information on the system status
- Programming and adjustment

The central unit is designed to withstand extreme conditions such as vibrations or high temperatures at the engine. All important information is available at a glance.

Up to 10 sensors can be connected to the central unit, and up to 20 as masterslave version.

Our new software makes it possible to calibrate the sensors so they are always perfectly adjusted to the engine operating conditions. Our tried and tested "floating-zero algorithm" adapts to the opacity in the crankcase arising from the operating conditions and therefore prevents false alarms.

The Remote Indicator 2 can be connected as an option, and is installed on the control desk in the engine control room.

The central unit can communicate with modern control systems via ModBus/ CAN Bus. All data on the system is stored in the central unit for analysis.

CLASSIFICATION SOCIETIES, CERTIFICATES

Compliant with IACS UR M67 and M10

ABS, BV, CCR (TAIWAN), CCS (CHINA), DNV-GL, KR, LR, NK, RINA, RS, ATEX

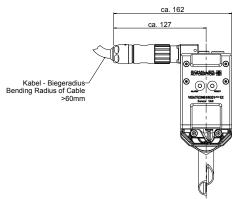
You can find the list of available certificates at: www.schaller-automation.com

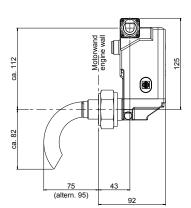
Sense	OIL MIST ALARM CONFIRMATION Press territy or unit with highest Relative entration (OMC) is displayed	Oil Mist	Central Link failure Art Supply failure	Central Unit		
000 000 000 000 000 000 000 000 000 00	Aser Love	Sentency Service 	0 0 1 0 0 2 0 0 3 0 0 4 0 0 5 0 0 6 0 0 7 0 0 8 0 0 9 0 0 10			9
* ####################################	ann Laver OMC deservat on Sensitivity 5	-	OMC above Alem Ceve OMC above Alem Ceve Alem is activated by th emein miting emein miting emein historical teaming result emeint historical teaming result . And connected	el and na Lind		

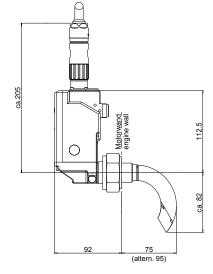
VN301^{plus}/VN301^{plus} EX sensor unit

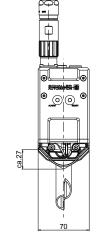
Sensor			
Туре	Sensor VN301 plus		
Communication sensor - central unit	RS485		
Display	Green : Ready Red : Alarm		
Installation	G ¾" M27 × 1.5		
IP	IP 65		
Housing	PPA + GF, halogen-free		
Air pressure	2,5 bar		
Weight	Sensor : 850 g Engine wall screw fitting : 350 g		
Operating temperature	5°C-70°C		
Max. length of hybrid cable	30 m		
Atex classification (VN301 ^{Plus} EX)	II -/2G Ex OP IS IIB T4-/Gb		

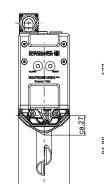
Dimensions

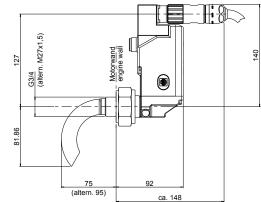








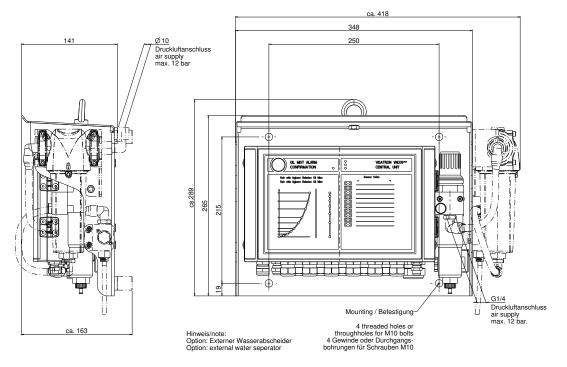




VISATRON® VN301^{plus} central unit

Central unit					
Туре	Central unit VN301 ^{plus}				
Communication interface	CAN open/ MODBUS (RS485)				
Installation	4 x M10				
Display	Oil mist concentration				
	Alarm localisation				
	Pressure setting				
	System status				
	Installation				
IP	IP 65				
Housing	Aluminium				
Voltage	18 - 32 VDC				
Current	max. 3A				
Air pressure	max. 12 bar				
Air pressure connection, pressure regulator	G 1/4"				
Air quality	ISO 8573-1:2010 (6-4-4)				
Weight	7 kg				
Vibration	+/- 1.6 mm displacement or 4G (5-100 Hz)				
Operating temperature	5°C - 70°C				
Number of sensors	10				
	20 in master-slave configuration				
Relay Output	2x oil mist alarm				
	1 x Ready				
	1 x pre-alarm				
Storage	Events: 8000				
Air humidity	max. 95%				
Communication cable to sensor	Schaller hybrid cable, halogen-free				

Dimensions





Safety for you and your engine Worldwide!

Headquarters:

SCHALLER Automation

Industrielle Automationstechnik GmbH & Co. KG Industriering 14 D-66440 Blieskastel Tel.: +49 6842 508 0 Fax: +49 6842 508 260 Mail: info@schaller.de www.schaller-automation.com

Key Account Management Center: Singapore

Schaller Automation Pte Ltd. 114 Lavender Street #09-93 CT Hub 2 Singapore 338729 Phone: +65 6643 5151 (24/7) Fax: +65 6643 5150 Mail: info@schallersingapore.com

China

Schaller Automation - China Room 401, Juyang Mansion No. 1200 Pudong Avenue, Shanghai 200135, P.R.China Phone: +86 - 21 - 5093 - 7566 Mobile: +86 - 1390 - 1890 - 736 Fax: +86 - 21 - 5093 - 7556 Mail: info@schallerchina.cn

USA

Schaller Automation LP 811 Shotgun Road Sunrise, FL 33326 United States of America Phone: +1 954 794 1950 Mobile: +1 561 289 1495 Fax: +1 954 794 1951 Mail: info@schalleramerica.com



ISO 9001/2015 certified

VN 301 EN V2.02 03/2019